WELCOME BACK, CLASS!

PROJECT 3

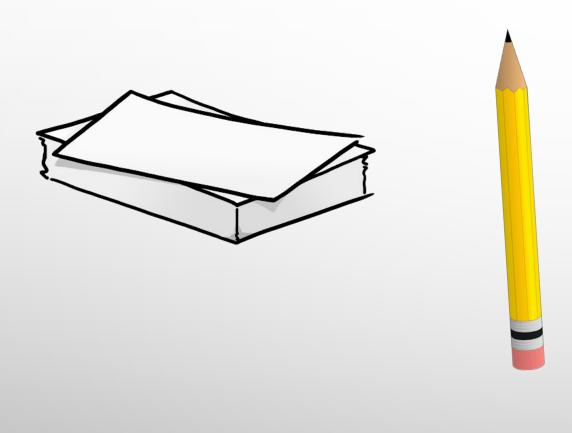
INTRO







MATERIALS NEEDED FOR TODAY:







DRAW WHAT YOU WOULD HOPE TO FIND IN A TREASURE CHEST!





TIME TO SHARE YOUR CITYSCAPE PROJECT!



AS ALWAYS, WE ARE GOING TO BE CONNECTING ART AND MATH!







LESSON BACKGROUND: ART IN AQUATICS














TYPES OF FISH TANKS:







- Product the result when two numbers or objects are multiplied.
- → Factors the numbers or objects that are multiplied together to get a total.
- → Multiples the product result or one number or object multiplied by another.
- → Estimating calculating or guessing an amount closest to the correct answer.
- → Repetition repeating an object many times in a design.
- → Happy Art involves love, happiness, and positive imagery. It's the celebration of life and fun!





ART IN AQUATICS: ART HISTORY -

COURTNEY MATTISON









ART IN AQUATICS: ART HISTORY – ROMERO BRITTO & "HAPPY ART"





ART IN AQUATICS: ENTERTAINMENT - FINDING NEMO









ART IN AQUATICS: ENTERTAINMENT - LITTLE MERMAID





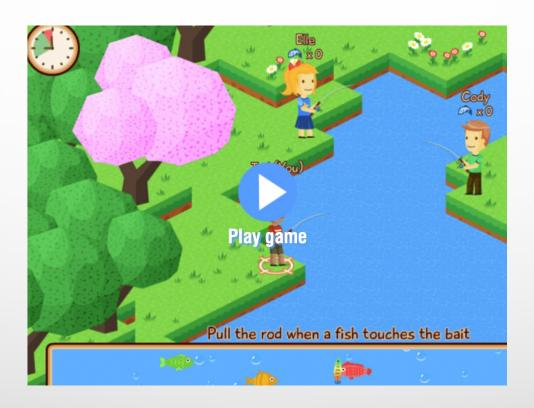


CLOSURE:

- WHAT DID WE ACCOMPLISH
 WITH OUR PROJECT?
- WHAT DID WE LEARN ABOUT AQUATICS IN ART?
- HOW DID WE CONNECT ART &
 MATH TODAY?



EXTENSION ACTIVITY: MULTIPLICATION FISHING



https://mathsframe.co.uk/en/resources/resource/306/Maths-Fishing-Multiplication



SEE YOU ALL NEXT TIME!

