CHARACTER DEVELOPMENT .

Asia Burnett

0



TOOLS

Pen or Pencil Markers Notepaper Digital Notepad or Word Document Imagination

Intro

Everyone in the world has a story. Every story is made up of different lives coming together and existing at once.

Each time we add a different person to our story, they add new possibilities which means more outcomes.




+

KEYWORDS/PHRASES

- Protagonist vs. Antagonist
- Empathy vs. Sympathy

• Depth



protagonist the main character



antagonist the character that creates conflict for the main character

CHARACTER DEVELOPMENT



0



+

0



Your Favorite Characters

Who Are Your Favorite Characters?

Think of your favorite characters from a book, television show, movie, or play.


- Why are they your favorite character?
- Do you relate to them?
- Empathize?

MY LINE UP





Michael Myers




Olivia Benson



Miles Morales



Jesminder Bhamra



The way to get started is to quit talking and begin doing.

Walt Disney

Deep Dive

To create the best characters, you need to deep dive. You can always start with jotting your ideas down.

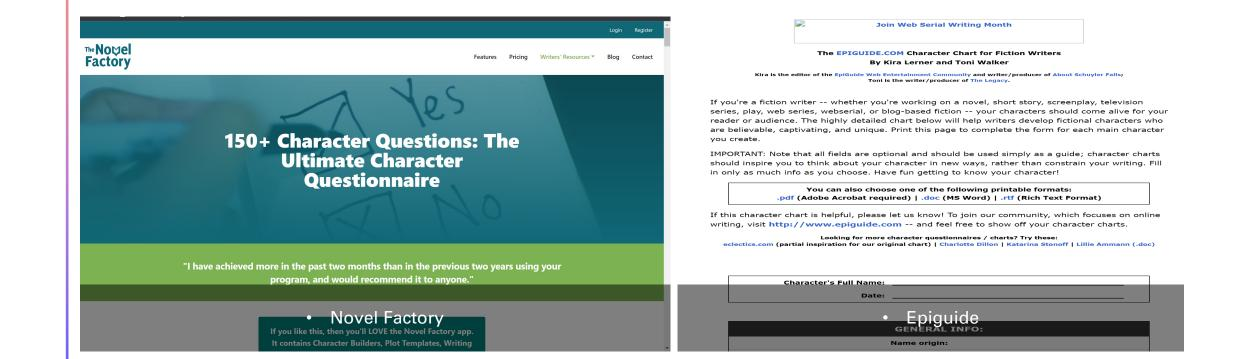
- Using you note paper draw an oval. In the middle of your oval title: "IDEAS" or "STORY DUMP"
- This will be a visual representation of your first line of ideas.

2D-3D



Surface Level vs. Depth Using Questionnaire <u>http://www.epiguide.com/ep101/writing/charchart.html</u> <u>https://www.novel-software.com/character-questionnaire/</u>

Details Matter



FILL IN YOUR DEPTH









Summary

This is only the beginning. Your characters all have a rhyme or reason to what they do whether the audience knows it or not. These tools will help create the world they will know and love.





THANK YOU

Asia Burnett ArtsLink Theatre Teacher